#### **MHSA Outcomes:**

- Navigation / Access and Linkage
- Crisis Services
- · Residential Treatment
- Recovery and Support Services

from the FY 2018-19 Annual Plan

Sharon Ishikawa, Ph.D. MHSA Coordinator September 17, 2018



#### **Overview**

Navigation /
Access and Linkage to Services

**Crisis Services** 

**Residential Treatment** 

# Navigation / Access & Linkage to Services

What? Link individuals to an appropriate level of care

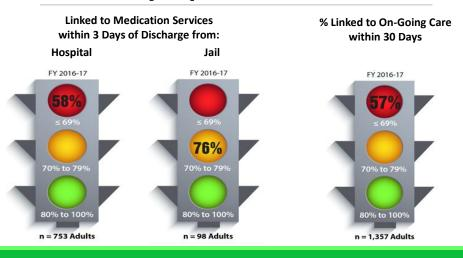
**Who?** People of all ages living with a mental health condition.

(to meet PEI Regulations criteria, must be designed to link individuals living with SED or SMI to the most appropriate higher level of care)

#### Navigation/ Access to Linkage Services

Program	# Served	Referrals	Linkages
OCLinks (pg 63)	14,152	16,798	4,456
BHS O&E (pg 65)	29,744	9,225	2,576
O&E Collaborative (pg 65)	36,240	22,424	8,407
The Courtyard (since December) (pg 68)	5,130	826	278
Open Access (page 69)	1,357	NA	426
AOT Assessment and Linkage (pg 71)	193 AOT- eligible (697 referrals)		193 (147 vol.)
CHS Jail to Community Re-Entry (pg 73)	New	New	

#### **Recovery Open Access**



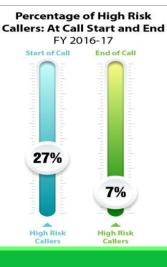
#### Crisis Services

What? Support those experiencing a behavioral health emergency Who? People of all ages

#### **Crisis Services**

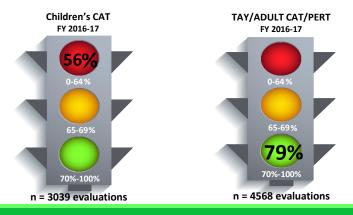
Program	# Served			
	Children	TAY/Adult	Total	
Crisis Prevention Hotline (pg 74)			6,807	
CAT / PERT (pg 76)	3,039	4,568	7,607	
Crisis Stabilization Units (pg 79)	New	New		
In-Home Crisis Stabilization (pg 80)	404	New	404	
Crisis Residential (pg 82)	243	486	729	

#### **Crisis Prevention Hotline**




#### **Crisis Assessment Teams**

Dispatch-to-Arrival Rate in 30 min. or Less: > 70% target

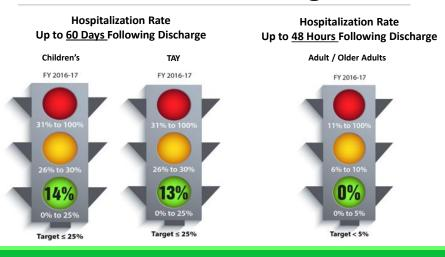


## Children's In-Home Crisis Stabilization

Hospitalization Rate - Up to 60 Days Following Discharge Children's In Home Crisis Stabilization



#### **Crisis Residential Programs**



#### Residential Treatment

**What?** 24-hour care in a residential setting for individuals whose needs exceed the capacity of outpatient programs.

Who? Foster Youth requiring high level of care;

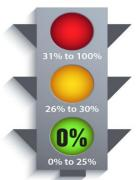
TAY and Adults/Older Adults with co-occurring substance use and mental health needs

#### **Residential Treatment**

Program	# Served			
	Adolescent	Adult	Total	
TAY Social Rehabilitation Program (pg 85)	26	-	26	
Youth Core Services – Residential Track (pg 87)	New	-		
Co-Occurring Mental Health and Substance Use Disorders Residential Treatment (pg 88)	75	New	75	

#### TAY Social Rehabilitation Program

Hospitalizations up to 60 Days Following Discharge TAY SRP FY 2016-17



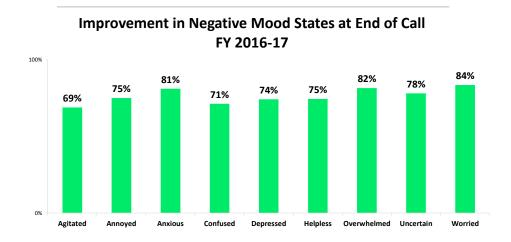
## Recovery and Supportive Services

- **What?** Programs designed to augment and expand and individual's gains made in clinical programs
- **Who?** People of all ages in programs designed to meet their specialized needs

#### **RSS: Peer Support**

Dusanan	# Served			
Program	TAY	Adult	Total	
Warmline (pg 152)			48,317	
Step Forward: On-Site Engagement in the Collaborative Courts (pg 154)	-	68	68	
Peer Mentoring(pg 156)	-	755	755	
Behavioral Health Services for Independent Living (pg 158)	New	New		
Wellness Centers (pg 159)			2,424	

#### Warmline



### Step Forward: On-Site Engagement in the Collaborative Courts

#### **Increased Awareness of Services**

FY 2016-17

Behavioral Health Services

6%↑

Intake: 3.2 Follow Up: 3.4

Supportive Services

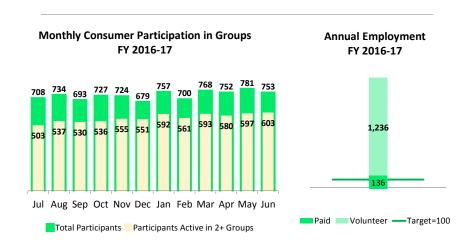
17%个

Intake: 2.9 Follow Up: 3.4

#### **Peer Mentoring**

Peer Mentoring Track	# Served	Successful Completion of Goals	Successful Linkage to Appointment (BH, medical)	%
Track 1 (additional support in meeting short-term treatment goals)	352	248	-	70%
Track 2 (additional support linking individuals being discharged from the CSU or hospital EDs to on-going services)	403	-	216	54%

#### **Wellness Centers**



#### **RSS: Family Support**

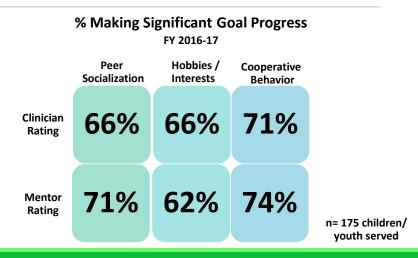
Dungung	# Served			
Program	Children	TAY/Adult	Total	
Parent Education Services (pg 162)	8	2,309	2,317	
Family Support Services (pg 164)	151	1590	1741	
Children's Support and Parenting Program (pg 166)	433	632	1065	
Mentoring for Children and Youth (pg 168)	175	21	196	

#### **RSS: Family Support**

#### **PARCA-SE**

	FY 2016-17			
	Supporting	Setting	Proactive	Overall
	Good Behavior	Limits	Parenting	Score
PESS	5%∱	11%↑	9%₁	9%₁
FSS	12%↑	16%↑	18%↑	16%↑
CSPP	5%↑	10%↑	8%↑	16%↑

#### **Mentoring for Children and Youth**



#### **RSS: Veterans Services**

Program	# Served		
	Children	TAY/Adult	Total
Continuum of Care for Veterans & Military Children and Families (pg 169)	New	New	

#### **RSS: General Supportive Services**

Dungung	# Served		
Program	Children	TAY/Adult	Total
Supported Employment (pg 171)	-	405	405
Training in Physical Fitness and Nutrition (pg 173)	-	68	68
Transportation (pg 174)	New	New	New

#### **Next Steps**

- Review Outpatient Programs from the 2018-19 Annual Plan
- October 15, 2018

