MHSA Outpatient Outcomes

- Early Intervention Outpatient
- Clinic-Based Outpatient Mental Health
- Integrated Outpatient Care
- Intensive Outpatient
- Outpatient Recovery
- Inter-Agency Collaborations

from the FY 2018-19 Annual Plan

Sharon Ishikawa, Ph.D. MHSA Coordinator October 15, 2018



Outpatient Services Overview

- Largest service function
- Provide clinical interventions and other services in a non-hospital/non-residential setting
- Serve individuals of all ages who are experiencing mental health symptoms that can range in severity from mild to serious and persistent.
- Many provide services and supports for family members.
- Orange County devotes a considerable proportion of its MHSA allocation to funding a full array of outpatient programs
 - i.e., early intervention, integrated care, intensive outpatient, recovery outpatient, etc.

Outpatient Services: Early Intervention

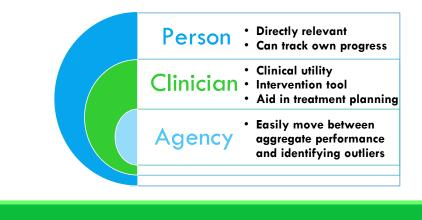
- **What?** Outpatient programs aimed at preventing symptoms of mental illness from becoming severe and disabling. Most specialize in serving a traditionally underserved group.
- **Who?** Individuals of all ages experiencing mild to moderate mental health symptoms.

Early Intervention Outpatient

Program	Childron / -		Older Adults	Total
Community Counseling and Supportive Services (pg 92)	34 417 16		16	467
OC Parent Wellness (pg 110)	n = 76 youth; n = 541 adults			617
OC ACCEPT (pg 103)	20 101			121
OC4Vets (pg 99)				172
College Veterans (pg 97)		27		27

Outpatient OQ[©] Reporting

Why Use a Measure with Clinical/Client-Focused Metrics?



OQ[©] Clinical Scoring

Clinical Cutoff

At/Above Cutoff Level of distress in clinical range

Below Cutoff Level of distress comparable to

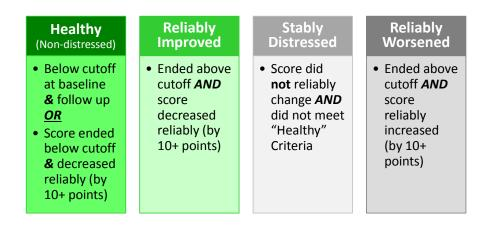
general community

Reliable Change Index (RCI)

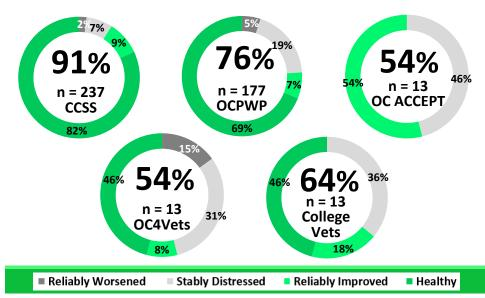
Difference between baseline and follow up large enough to reflect meaningful change in functioning / symptoms

- Better?
- Worse?
- No change?

Overview: Outpatient Services



% Healthy/Improved on OQ at Follow Up Early Intervention Outpatient Programs FY 2016-17



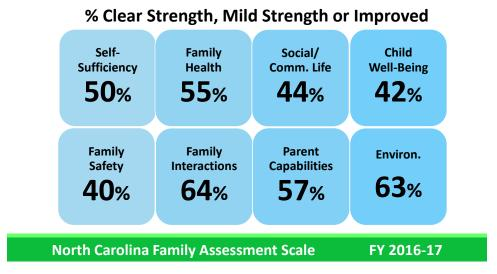
Early Intervention Outpatient

Program	Children	TAY / Adult	Older Adults	Total
Survivor Support Services (pg 94)	closed groups = 94; open groups = 5 individual counseling services = 511			
SFSC: BHS for Military Families (pg 101)	families served = 277 referrals = 217, linkages = 106			106
1 st Onset Psychiatric Illness (pg 105)	n = 82 youth n = 336 family			418
Early Intervention Services for Older Adults (pg 108)			536	536
School-Based BHIS – Early Intervention (pg 112)	24			24
School-Based MHS – Early Intervention (pg 114)	623			623


Survivor Support Services

Somatic	General Grief	Search for	Loss of Social			
Reactions	Reaction	Explanation	Support			
11%	17%↓	17%	1%			
Baseline: 11.1	Baseline: 13.1	Baseline: 15.7	Baseline: 11.6			
Follow Up: 9.9	Follow Up: 10.9	Follow Up: 13.1	Follow Up: 11.7			
Stigmatization	Guilt	Responsibility	Shame			
9%↓	13%4	12%	8%4			
Baseline: 10.8	Baseline: 14.0	Baseline: 9.9	Baseline: 13.4			
Follow Up: 9.8	Follow Up: 12.2	Follow Up: 8.7	Follow Up: 12.3			
Rejection 11%↓ Baseline: 11.6 Follow Up: 10.3	11%↓ 0% 15%↓ 10%↓ Baseline: 11.6 Baseline: 7.9 Baseline: 12.3 Baseline: 131.4					
ief Experienc	ef Experience Questionnaire FY 2016-1					

SFSC - BHS for Military Families



First Onset of Psychiatric Illness (OC CREW)



Early Intervention Services for Older Adults (EISOA)




PANSS


FY 2016-17

SB BHIS – Early Intervention

Change in Target Behavior Problems



SB MHS – Early Intervention



FY 2016-17

Outpatient Services: Clinic-Based MH

What? Comprehensive outpatient services for individuals living with SED/SMI

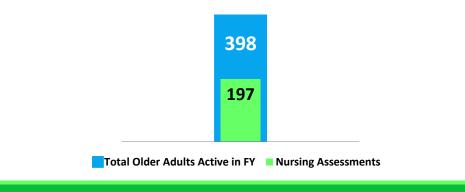
Who? Older Adults

Clinic-Based Outpatient MH

Program	Children	TAY / Adult	Older Adults	Total
Older Adult Services (pg 116)	NA	NA	398	398

Older Adult Services

Nursing Assessments Older Adult Services - FY 2016-17



Outpatient Services: Integrated Care

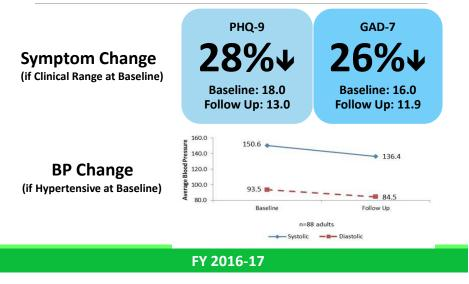
What? Programs for individuals who have co-occurring chronic physical health conditions and SED/SMI.

Who? Youth, Adults/Older Adults

Integrated Outpatient Care

Program	Children	ΤΑΥ	Adults/ Older Adults	Total
CYBH Co-Occurring Medical & MH Clinic (pg 119)	218	131	-	349
Integrated Community Services (pg 122)		467		467

Integrated Community Services



Outpatient Services: Intensive Outpatient

- What? Comprehensive and intensive field-based services for individuals living with SED or SMI.
- **Who?** Individuals of all ages who have the highest level of need among those served in BHS outpatient programs.

Intensive Outpatient

Program	Children	ΤΑΥ	Adults	Older Adults	Total
FSP (pg)	339	759	1,156	223	2,477
PACT (pg)	1	141	928	103	1,173
Youth Core Services (pg 142)					380 total since March 2016

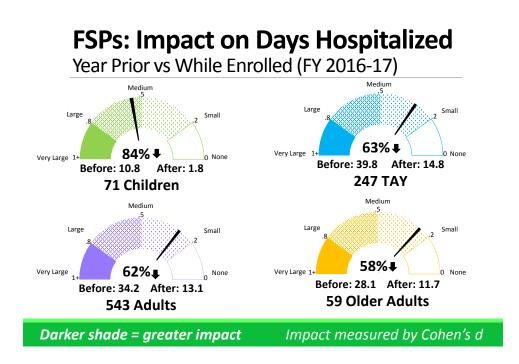
Intensive Outpatient Reporting

How Do We Measure the Impact of FSP Services?

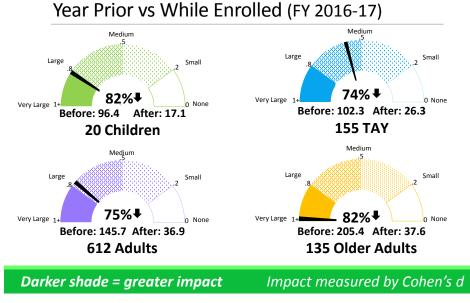
- Compare Year Prior to Enrollment to Post-Enrollment
- Focus on effect size (i.e., quantified "impact")
- Effect size answers the question:

'How well did my intervention work?"

- None no meaningful difference
- Small can be observed through careful analysis
- Medium change large enough to be seen by naked eye
- Large grossly perceptible or really, really obvious change

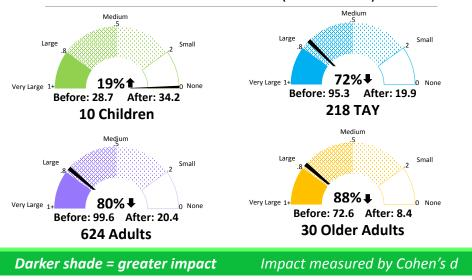


FSPs: Impact on Days Homeless

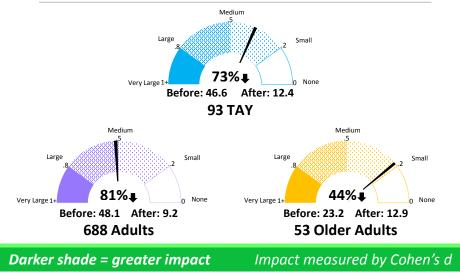






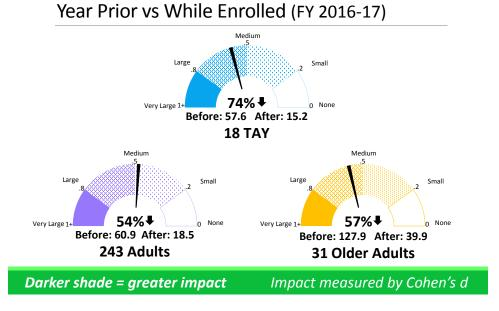


PACT: Impact on Days Hospitalized

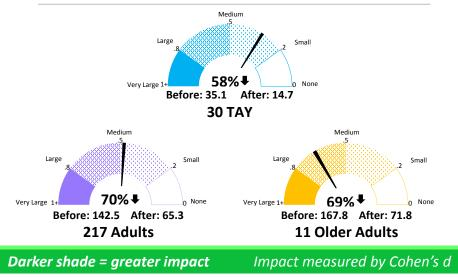


Year Prior vs While Enrolled (FY 2016-17)

PACT: Impact on Days Homeless



PACT: Impact on Days Incarcerated



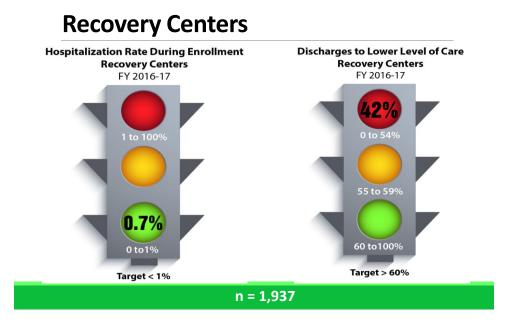
Year Prior vs While Enrolled (FY 2016-17)

Outpatient Services: Outpatient Recovery

- **What?** Programs for those with SMI and/or a co-occurring substance use disorder who have made significant progress on their behavioral health recovery.
- Who? Adults who can benefit from ongoing support

Outpatient Recovery

Program	Children / TAY	Adult	Older Adults	Total
Recovery Centers & Clinic Services (pg 144)		2,146		2,146



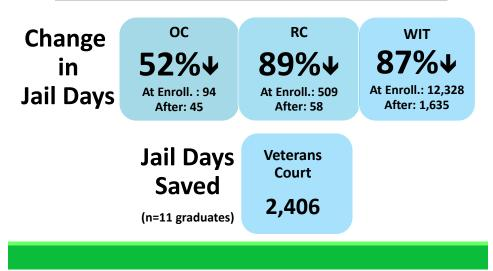
Outpatient Services: Inter-Agency Collaborations

- **What?** Programs for those living with mental health conditions and are receiving services across multiple agencies.
- Who? Individuals and their families referred by collaborating agencies

Inter-Agency Collaborations

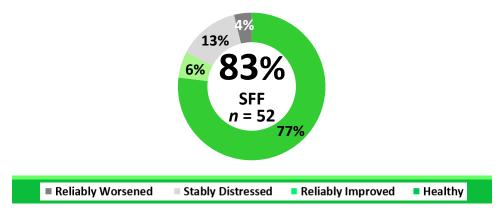
Program	Children/ TAY	Adult	Older Adults	Total
Mental Health Court – Probation Services (pg 146)		276		276
Stress Free Families (pg 149)	147	117		264

Mental Health Collaborative Court – Probation Services



Stress Free Families

% Healthy/Improved on OQ at Follow Up FY 2016-17





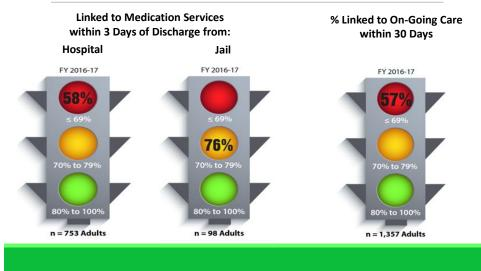
Open Access:

September 2018 Outcomes Follow Up

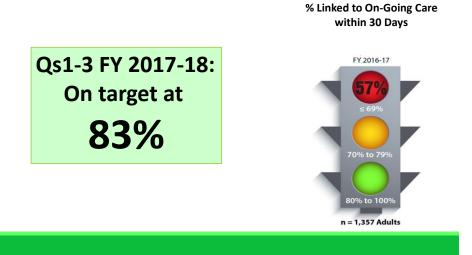
Sharon Ishikawa, Ph.D. MHSA Coordinator September 17, 2018



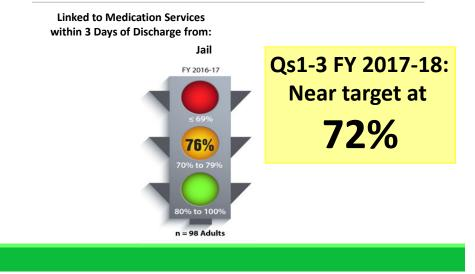
Recovery Open Access

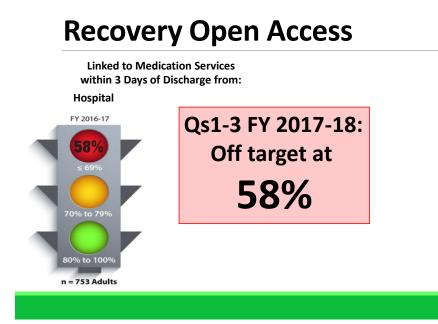


Recovery Open Access



Recovery Open Access





Recovery Open Access

