



9-1-1 EMERGENCY AMBULANCE FISCAL YEAR 2019/2020 2nd QUARTER ACTIVITY REPORT OCTOBER 2019 - DECEMBER 2019 REGION C



(Tustin, Irvine, Villa Park, Unincorporated Areas)

Care Ambulance Service, Inc.

Response Time Compliance

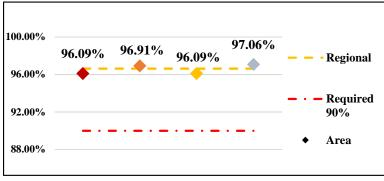


Fig. 1: Response Time Performance – combination of dispatch, system deployment & ambulance maintenance required to meet monthly compliance rate of 90% for an Exclusive Operating Area

REGION COMPLIANCE	96.63%
Tustin	96.09%
Irvine	96.91%
Villa Park	97.06%
Unincorporated	96.09%

Dispatches

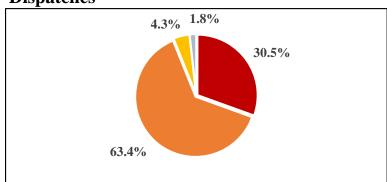


Fig. 2: Dispatch – a call for service requiring a 9-1-1 Emergency Ambulance response, regardless of the final outcome and does not account for calls outside the region border

REGION DISPATCHES 5898 Tustin 1800 Irvine 3739 Villa Park 105 Unincorporated 254

Transports

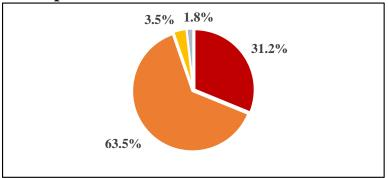


Fig. 3: Transport – the movement of a patient from the scene of a dispatch to a hospital by a 9-1-1 Emergency Ambulance, excluding calls outside the region border

REGION TRANSPORTS	3644
Tustin	1137
Irvine	2314
Villa Park	65
Unincorporated	128