OVERVIEW OF CURRENT SITUATION (4/28/20 0630) Source: Johns Hopkins University & Medicine (https://coronavirus.jhu.edu/map.html

	Cases / Deaths
Worldwide:	3,062,557 / 212,221
Nationwide:	989,357 / 56,386
California:	45,200 / 1,788

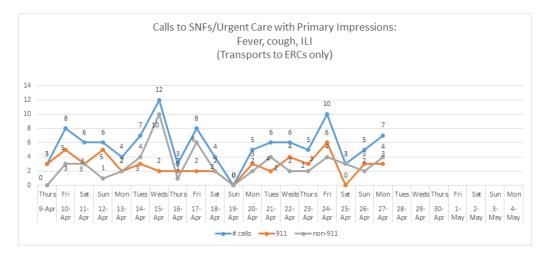
PUBLIC HEALTH (as of 4/28/20 1130)

Orange County COVID-19		
Cases	2,151	
Deaths	42	
Total people tested by PH & Commercial labs	27,737	

- Website (<u>https://occovid19.ochealthinfo.com/coronavirus-in-oc</u>) update: Case count age categories were revised to include more categories
- CDC updated/new guidance posted in the last 24 hours:
 - o <u>Staffing Resources</u> (April 27)
 - o Evaluating and Reporting Persons Under Investigation (PUI) (April 27)
 - o Information for Clinicians on Therapeutic Options for COVID-19 Patients (April 25)
 - CDPH updated/new guidance posted in the last 24 hours:
 Resuming California's Deferred and Preventative Health Care (April 27)

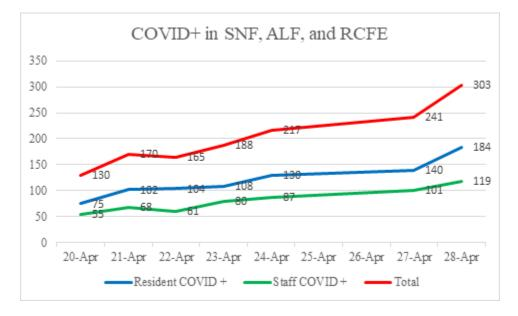
SKILLED NURSING/ASSISTED LIVING/RESIDENTIAL CARE FACILITY STATUS

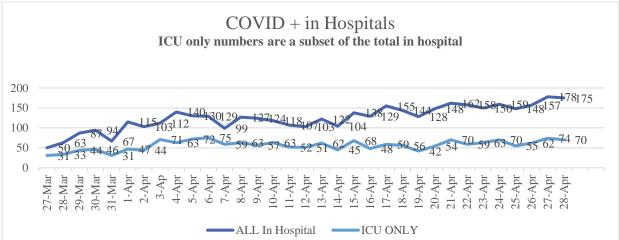
• Graph below illustrating EMS Calls to SNFs/Urgent Care with Primary Impressions of Fever, Cough, Influenza-Like Illness that were transported to Emergency Receiving Centers.



- Our goal is to support these facilities w/ resources (staff & PPE) to maintain operations
 - o HCA has established multiple nursing/staff registries that SNFs can directly coordinate with
 - o OCEMS has established standby EMTs to support SNFs during an immediate staffing crisis
 - Should a facility evacuation become necessary, local ambulance strike teams will be mobilized to facilitate transports to SNF sister facilities, other SNFs, Fairview & only if emergency to local emergency departments (& OCEMS will coordinate broad distribution, rather than all go to nearest ED).
- PH mobile teams have been activated to assist SNFs w/ specimen collection & testing
- An aggregate of the resident & staff COVID-19 positive cases live/working in Skilled Nursing Facilities (SNFs), Assisted Living (ALFs) and Residential Care for Elderly (RCFs) will be shared M-F as noted in table below.

- The definition of an "Outbreak" is two (2) or more confirmed cases of COVID-19 in facility residents occurring within 14 days.
- Currently, there are 7 facilities that meet this definition: Acacia Villa, Anaheim Healthcare Center, Alamitos West Health & Rehabilitation, Huntington Valley Healthcare Center, Kamstra Care Home, Sea Cliff Healthcare Center, and Orange Healthcare and Wellness.





	All Hospital Surge Plans Activated – Increased bed capacity 21% (+1,024 beds) Total Capacity: 5,903					
				COVID+ in	Staffed/Available	Staffed/Available
Date	Hospitals	Occupancy %	COVID+	ICU	Medical/Surgical	ICU
Date	Reporting	(5,903 beds)	Hospitalized	(subset of	Beds	Beds
				hospitalized)		
4/1	23	54%	115	47	345	79
4/2	21	52%	103	44	333	83
4/3	21	51%	144	71	269	86
4/4	24	41%	140	63	453	88
4/5	23	47%	130	72	267	54
4/6	24	51%	129	75	423	78
4/7	20	52%	99	59	211	64
4/8	24	52%	127	63	256	68
4/9	23	50%	124	57	299	89
4/10	23	52%	118	63	264	88
4/11	23	48%	107	52	352	62
4/12	21	46%	103	51	217	66
4/13	23	49%	122	62	204	81
4/14	23	50%	104	45	216	77
4/15	22	52%	138	68	294	59
4/16	23	53%	129	48	251	70
4/17	24	55%	155	59	272	113
4/18	23	54%	144	56	247	96
4/19	22	52%	128	42	126	79
4/20	24	51%	148	54	290	83
4/21	25	53%	162	70	234	70
4/22	24	54%	158	59	279	88
4/23	23	53%	150	63	263	225
4/24	24	56%	159	70	273	91
4/25	22	55%	148	55	261	66
4/26	22	55%	157	62	297	60
4/27	23	55%	178	74	194	62
4/28	22	56%	175	70	213	73
4/29						
4/30						

These numbers fluctuate hourly due to changes in patient conditions. Data is gathered daily at one point in time

AGENCY OPERATIONS CENTER / LOGISTICS SECTION

- Activated at ACS at Level II; Hours of Operation M-F 0900-1600
- DEPLETED Resources: Thermometers, Testing Kits, Isolation Gowns, Hand Sanitizer, Wipes/Cleaners

Total Activity			
INQUIRIES	RR RECEIVED	RR FILLED	
8,256	4,382	3,225 (74%)	

Logistics Daily Units Distributed 4-27-2020		
N95 Mask	2,700	
Surgical Mask	2,220	
Gown	0	
Gloves	2,300	
Face Shields/Eye Protection	380	
Hand Sanitizer	105	
Other	110	
Total Units	7,815	

ALTERNATE CARE SITES

FAIRVIEW (COVID-19 +)		
Patients Census (as of 4/28/20 0900)		
Orange County	2	
LA County	2	
Total patients accepted	4	
Patients Discharged (4/23/20 1500)		
Left against medical advice (AMA)		
Discharged to home, SNF, shelter, rehabilitation or deceased		
Total discharged, deceased or left AMA since mission start 3/28/20		

USNS MERCY (COVID-19 -)		
Patients Accepted (as of 4/24/20 1500)		
Onboard , Med Surg	2	
Onboard, ICU	3	
Onboard, awaiting placement	0	
Total patients onboard	5	
Patients Discharged (4/23/20 1500)		
Left against medical advice (AMA)	4	
Discharged to home, SNF, shelter, rehabilitation or deceased	63	
Total discharged, deceased or left AMA since 3/28/20	67	

OC HOSPITAL BED CAPACITY (updated to reflect changes in State ACS/Fairview)

BED CAPACITY		
Total # of Hospital Beds (pre	e-COVID-19)	4,879
	Ventilators	809
Expanded Bed Capacity (21%)	+1,024	5,903
Existing Surge Tents	+50	5,953
Ordered Surge Tents	To arrive -	4/15 & 4/29
Region I - USNS MERCY	+200	6,153
FAIRVIEW	+100	6,253
FAIRGROUNDS	Plan	ning
TOTAL BED CAPACITY		6,253

BED AVAILABILITY ↑ 28%

CURRENT OC

 $\begin{array}{r} 1,024+50+200+1000{=}\;1,374\\ 1,374{/}4,879 \end{array}$

BED AVAILABILITY ↑ 70%

BED CAPACITY			
Total # of Hospital Beds (pre	-COVID-19):	4,879	
Expanded Bed Capacity (60%)	+2,927	5,903	
Ordered Surge Tents	+200	6,103	
REGION I - USNS MERCY	+200	6,303	
REGION I - FAIRVIEW	+100	6,403	
REGION I - FAIRGROUNDS	Planning		
TOTAL BED CAPACITY		8,306	

APRIL 30TH

2927 + 200 + 200 + 100= 3,847 3,427/4,879