



9-1-1 EMERGENCY AMBULANCE FISCAL YEAR 2019/2020 3rd QUARTER ACTIVITY REPORT JANUARY 2020 - MARCH 2020 REGION C



(Tustin, Irvine, Villa Park, Unincorporated Areas)

Care Ambulance Service, Inc.

Response Time Compliance

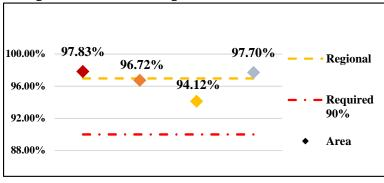


Fig. 1: Response Time Performance – combination of dispatch, system deployment & ambulance maintenance required to meet monthly compliance rate of 90% for an Exclusive Operating Area

REGION COMPLIANCE	96.97%
Tustin	97.83%
Irvine	96.72%
Villa Park	97.70%
Unincorporated	94.12%

Dispatches

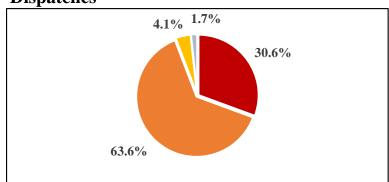


Fig. 2: Dispatch – a call for service requiring a 9-1-1 Emergency Ambulance response, regardless of the final outcome and does not account for calls outside the region border

5388
1649
3427
92
220

Transports

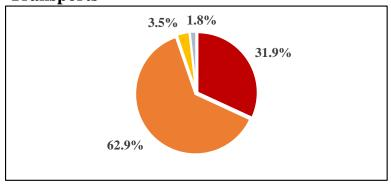


Fig. 3: Transport – the movement of a patient from the scene of a dispatch to a hospital by a 9-1-1 Emergency Ambulance, excluding calls outside the region border

REGION TRANSPORTS	3308
Tustin	1054
Irvine	2081
Villa Park	58
Unincorporated	115