Online at: http://www.healthdisasteroc.org/ems/archive 6/03/20

OVERVIEW OF CURRENT SITUATION (6/03/20 0730) Source: Johns Hopkins University & Medicine https://coronavirus.jhu.edu/map.html

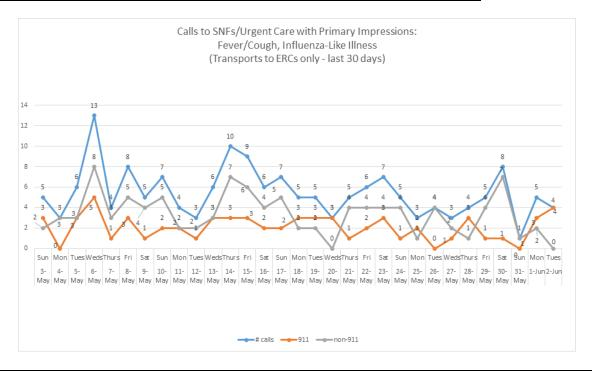
Cases / Deaths
Worldwide: 6,418,078 / 381,064
Nationwide: 1,834,243 / 106,274
California: 117,493 / 4,320

PUBLIC HEALTH (as of 6/03/20 1000)

Orange County COVID-19 Summary* click for full details	Sat 5/30/20	Sun 5/31/20	Mon 6/1/20	Tue 6/2/20	Wed 6/3/20	Thu 6/4/20	Fri 6/5/20
Cases	6,071	6,231	6,441	6,541	6,678		
Deaths	146	147	147	150	158		
Tests Reported Today	4,213	3,458	2,787	2,299	945		
Cumulative Tests to Date	131,354	134,812	137,599	139,898	140,843		

^{*}Data posted is always preliminary & subject to change. More information may become available as individual case investigations are completed.

SKILLED NURSING/ASSISTED LIVING/RESIDENTIAL CARE FACILITY STATUS

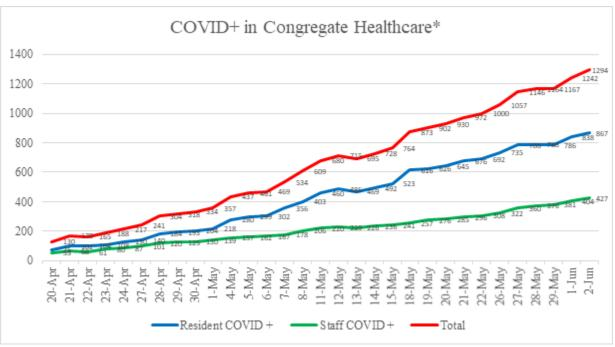


Reporting Date: 6/2/20 (72 SNFs reported)	Skilled Nursing Facility PPE – DAYS ON HAND*				
	0 - 3 days	4 - 7 days	8-14 days	15+ days	
N95 Masks	2	6	21	43	
Surgical Masks	1	6	18	47	
Eye Protection	1	8	18	45	
Gowns	1	9	22	40	
Gloves	2	9	21	40	
Alcohol-Based Hand Sanitizer	3	12	16	41	

• 75% (55) SNFs have received 14-days of PPE from COUNTY STOCKPILE; Awaiting report on FEMA PPE

Online at: http://www.healthdisasteroc.org/ems/archive 6/03/20

Local Data Set



^{*}Also includes Outbreak non-health facilities: Assisted Living, Residential Care, Acute Psych

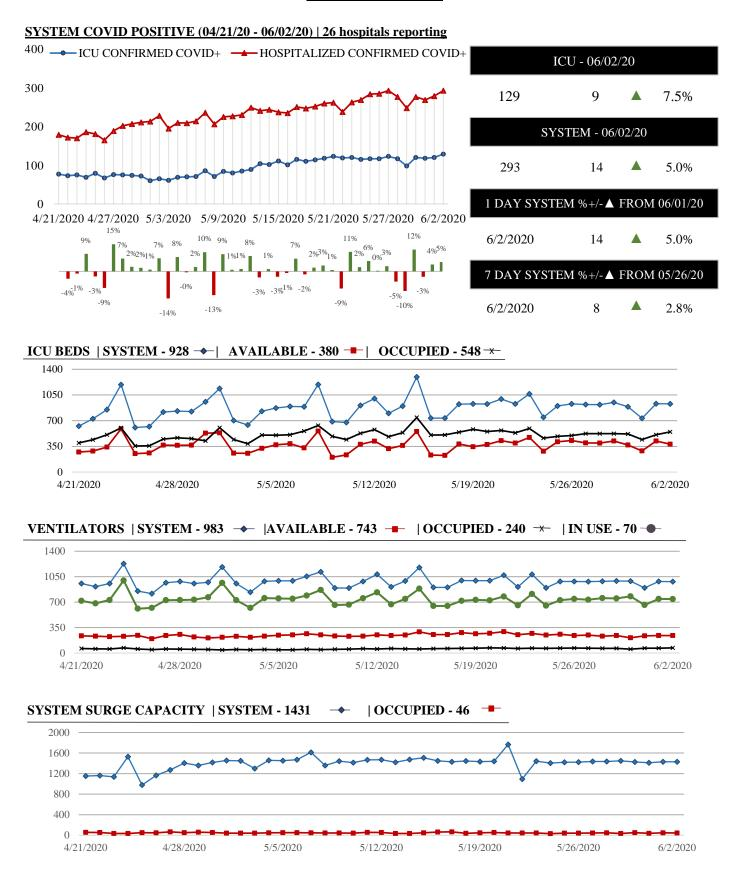
Facility Outbreaks (as of 6/2/20 1700)				
Facility Type	#	An "Outbreak" is two (2) or more confirmed cases of COVID-19 in facility residents occurring within 14 days.		
Skilled Nursing	26	Advanced Rehab Center of Tustin, Alamitos West Health & Rehab, Anaheim Healthcare Center, Buena Vista Care Center, Country Villa Plaza, Coventry Court, French Park Care Center, Garden Grove Convalescent Hospital, Garden Park Care Center, Gordon Lane Care Center, Healthcare Center of Orange County, Huntington Valley Healthcare Center, Laguna Hills Health & Rehab, Manor Care FV, Leisure Court Nursing Center, Orange Healthcare & Wellness, Orangegrove Rehab Hospital, Pacific Haven Healthcare Center, Palm Terrace, Park Anaheim Healthcare Center, Sea Cliff Healthcare Center, Seal Beach Health & Rehab, South Coast Post Acute, St. Edna Subacute & Rehab, West Anaheim Extended Care, Windsor Gardens Center of Anaheim		
Assisted Living	3	Acacia Villa, Harbor Villa Care Center, The Groves of Tustin		
Care Home	2	Cambridge House, Kamstra		

CDPH SNF Dataset

• CDPH SNF Dataset is a point-in-time snapshot of the skilled nursing facilities (SNFs) in California that have reported one or more confirmed COVID-19 cases, by either a resident or health care worker (HCW), within the previous 24 hrs.

Orange County Emergency Medical Services Medical Health Operational Area Coordination (MHOAC) Online at: http://www.healthdisasteroc.org/ems/archive 6/03/20

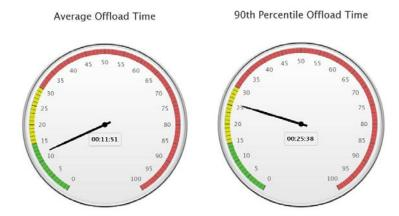
HOSPITAL STATUS



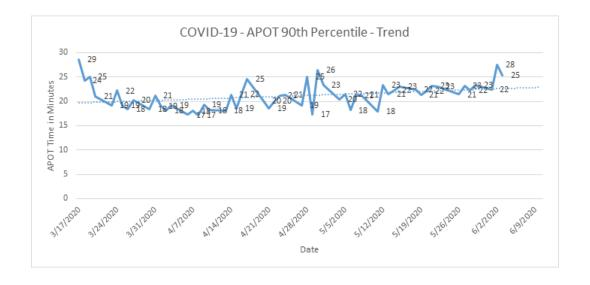
Online at: http://www.healthdisasteroc.org/ems/archive 6/03/20

Reporting Date: 6/1/20	Acute Car	Acute Care Hospital PPE – DAYS ON HAND				
(25/33 ACHs reported)	0 - 3 days	4 - 14 days	15+ days	Non Reported		
N95 Masks	1	8	15	1		
Surgical Masks	2	5	17	1		
Face Shields	2	7	15	1		
PAPR Hoods	6	7	6	6		
Eye Protection	1	4	17	3		
Gowns	2	13	9	1		
Gloves	2	11	11	1		

• Ambulance Patient Offload Time (APOT) is defined as the time the ambulance arrives at the receiving destination (wheels stop) to the time that the ambulance crew physically transfers the patient to the ED gurney. Last 24 hours: Current Average APOT is 11m51s / Current 90th Percentile APOT is 25m38s.



• Countywide APOT (90th) times have increased over the last couple of days mainly due to high APOT (over 30 minutes) from a few hospitals. The chart below displays a daily trend since COVID-19 began.



Online at: http://www.healthdisasteroc.org/ems/archive 6/03/20

AGENCY OPERATIONS CENTER / LOGISTICS SECTION

- AOC Activated at Level II; Hours of Operation M-W-F 0900-1600; Warehouse Ops M-F 0900-1600
- SCARCE Resources: N95, Gloves, Testing Kits, Wipes
- DEPLETED Resources: Gowns

Total Activity			
INQUIRIES	RR RECEIVED	RR FILLED	
12,314	6,083	4,329 (71%)	

Logistics Daily Units Dist	tributed 6-1-20
N95 Mask	580
Surgical Mask	100
Gown	1,307
Gloves	200
Eye Protection	0
Hand Sanitizer	672
Other	110
Total Units	2,969

Inventory Report February 18 to May 27, 2020				
Medical Supply/Equipment Total Units Distributed				
N95 Mask	1,846,005			
Surgical Mask	447,068			
Gowns	354,098			
PPE-Suit	9,852			
Gloves	338,300			
Eye Protection	117,010			
Hand Sanitizer	184,732			
Other Items	121,745			
Total Units	3,418,810			

ALTERNATE CARE SITES

Fairview (COVID-19+)		
Patient Census (as of 6/03/2020 06:30)	CURRENT	TOTAL
Orange County	1	12
LA County	2	11
Ventura County	0	1
Total patients CENSUS / TOTAL ACCEPTED	3	24
Patients Discharged		TOTAL
AMA		0
DISCHARGED		21
EXPIRED		0
TRANSFERRED		0