



### 9-1-1 EMERGENCY AMBULANCE FISCAL YEAR 2019/2020 4TH QUARTER ACTIVITY REPORT APRIL 2020 - JUNE 2020 REGION E



(Lake Forest, Mission Viejo, Rancho Santa Margarita, San Juan Capistrano, Unincorporated Areas)

Care Ambulance Service, Inc.

# **Response Time Compliance**

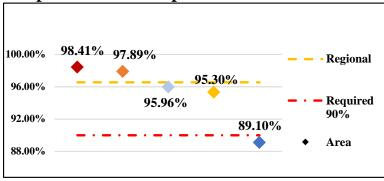


Fig. 1: Response Time Performance – combination of dispatch, system deployment & ambulance maintenance required to meet monthly compliance rate of 90% for an Exclusive Operating Area

REGION COMPLIANCE	96.55%
Lake Forest	98.41%
Mission Viejo	97.89%
Rancho Santa Margarita	95.96%
San Juan Capistrano	95.30%
Unincorporated	89.10%

# **Dispatches**

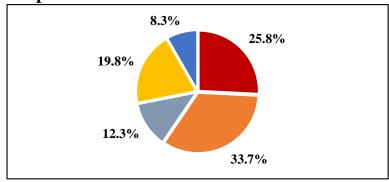


Fig. 2: Dispatch – a call for service requiring a 9-1-1 Emergency Ambulance response, regardless of the final outcome and does not account for calls outside the region border

# REGION DISPATCHES Lake Forest 1072 Mission Viejo 1401 Rancho Santa Margarita San Juan Capistrano 823 Unincorporated 345

### **Transports**

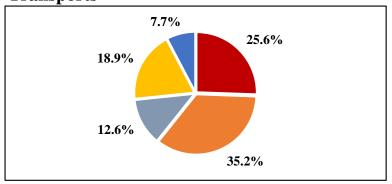


Fig. 3: Transport – the movement of a patient from the scene of a dispatch to a hospital by a 9-1-1 Emergency Ambulance, excluding calls outside the region border

REGION TRANSPORTS	2602
Lake Forest	665
Mission Viejo	915
Rancho Santa Margarita	329
San Juan Capistrano	492
Unincorporated	201