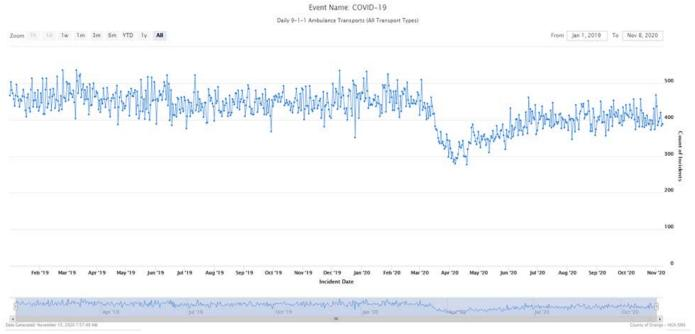
## **County of Orange Health Care Agency Emergency Medical Services**

### **Event Name: COVID-19**

Daily EMS System Tracking Report – November 10, 2020 EMS Ambulance Transports and Ambulance Patient Offload Time (APOT)

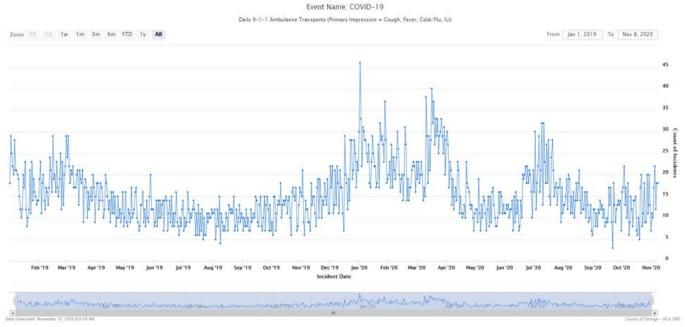
Report Notes: The following report shows all 9-1-1 ambulance transports to receiving emergency departments (Jan. 1, 2019 through last available calendar day).

Data Source: Orange County Medical Emergency Data System (OC-MEDS)



Report Notes: The following report shows 9-1-1 ambulance transports of patients with an EMS provider impression of Cough, Fever, Cold/Flu or Influenze Like Illness (ILI) to receiving emergency departments. (Jan. 1, 2019 through last available calendar day). Update: The report criteria has been revised from previous versions to add primary symptoms of "Cough" or "Fever".

Data Source: Orange County Medical Emergency Data System (OC-MED)



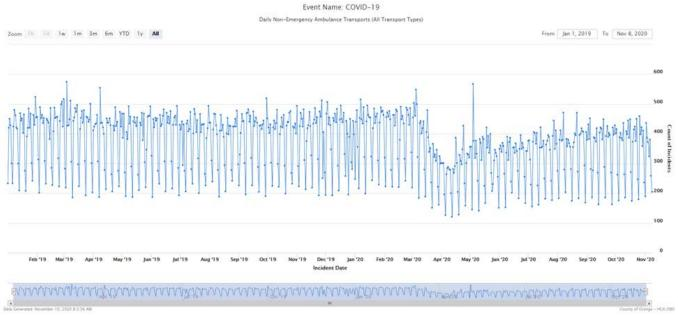
# County of Orange Health Care Agency Emergency Medical Services Event Name: COVID-19

Daily EMS System Tracking Report – November 10, 2020

**EMS Ambulance Transports and Ambulance Patient Offload Time (APOT)** 

Report Notes: The following report shows all Orange County based non-emergency ambulance transports (BLS, IFT-ALS, CCT) - (Jan. 1, 2019 through last available calendar day).

Data Source: Orange County Medical Emergency Data System (OC-MEDS)

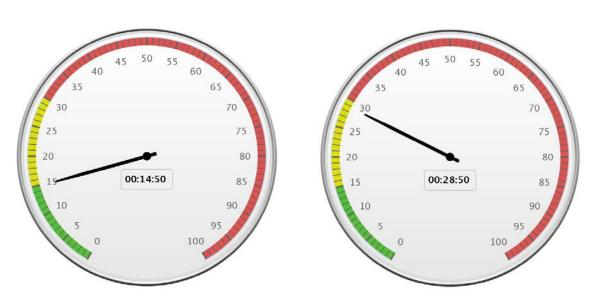


<u>Report Notes</u>: The following reports show the <u>average</u> and <u>90<sup>th</sup> Percentile</u> "Ambulance Patient Offload Time" (APOT) for <u>all</u> 9-1-1 ambulance transports to receiving emergency departments (ED) throughout Orange County for the last <u>24 hours</u> since this report was updated. <u>Current Average APOT is: 14m50s</u> / <u>Current 90<sup>th</sup> Percentile APOT is: 28m50s</u>

APOT is defined as the time that the ambulance arrives at the receiving destination (wheels stop) to the time that the ambulance crew physically transfers the patient to the ED gurney.

### Average Offload Time

#### 90th Percentile Offload Time



Daily EMS System Tracking Report Updated 11/10/2020 at 0806

\*\*NOTE\*\* Numbers fluctuate day-by-day due to changes in patient and system conditions. Data reported daily reflects one point in time.