

County of Orange Health Care Agency EMERGENCY MEDICAL SERVICES 405 W. 5th Street, Suite 301-A Santa Ana, CA 92701

9-1-1 EMERGENCY AMBULANCE FISCAL YEAR 2015/2016 2nd QUARTER ACTIVITY REPORT OCTOBER - DECEMBER 2015 REGION C

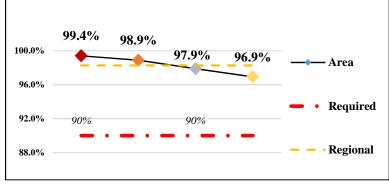


(Tustin, Irvine, Villa Park, Unincorporated Areas)

Care Ambulance Service, Inc.

REVISED 4.12.16 FOR CORRECTION TO DECEMBER CALL DATA

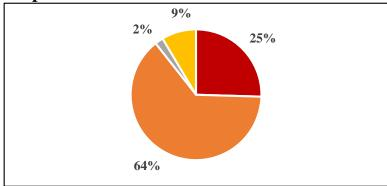
Response Time Compliance



REGION COMPLIANCE	98.26%
Tustin	99.4%
Irvine	98.9%
Villa Park	97.9%
Unincorporated	96.9%

Fig. 1: Response Time Performance - combination of dispatch, system deployment & ambulance maintenance required to meet monthly compliance rate of 90% for an Exclusive Operating Area

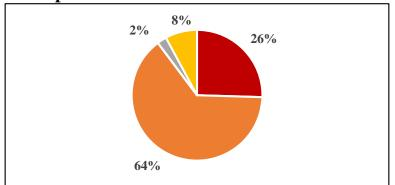
Dispatches



REGION DISPATCHES	4556
Tustin	1161
Irvine	2912
Villa Park	94
Unincorporated	389

Fig. 2: Dispatch - a call for service requiring a 9-1-1 Emergency Ambulance response, regardless of the final outcome and does not account for duplicate calls

Transports



REGION TRANSPORTS	3048
Tustin	776
Irvine	1960
Villa Park	72
Unincorporated	240

Fig. 3: Transport - the movement of a patient from the scene of a dispatch to a hospital by a 9-1-1 Emergency Ambulance