



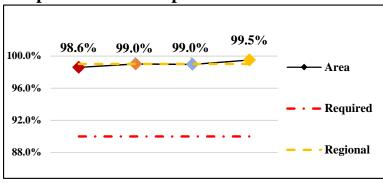
9-1-1 EMERGENCY AMBULANCE FISCAL YEAR 2015/2016 4th QUARTER ACTIVITY REPORT APRIL - JUNE 2016 REGION C



(Tustin, Irvine, Villa Park, Unincorporated Areas)

Care Ambulance Service, Inc.

Response Time Compliance



 $Fig.\ 1:\ Response\ Time\ Performance-combination\ of\ dispatch,\ system\ deployment\ \&\ ambulance\ maintenance\ required\ to\ meet\ monthly\ compliance\ rate\ of\ 90\%\ for\ an\ Exclusive\ Operating\ Area$

REGION COMPLIANCE	99.0%
Tustin	98.6%
Irvine	99.0%
Villa Park	99.0%
Unincorporated	99.5%

Dispatches

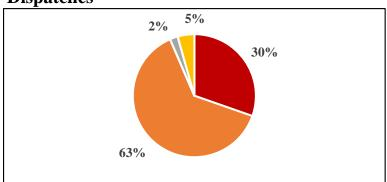


Fig. 2: Dispatch – a call for service requiring a 9-1-1 Emergency Ambulance response, regardless of the final outcome and does not account for duplicate calls or calls outside the region border

REGION DISPATCHES	4699
Tustin	1426
Irvine	2970
Villa Park	97
Unincorporated	206
Home Wellness	1

Home Wellness- a call for public assistance (lift assist, back to bed, etc.) received/dispatched through the 9-1-1 system; responded to by BLS Ambulance without ALS/OCFA; not included in total dispatches

Transports

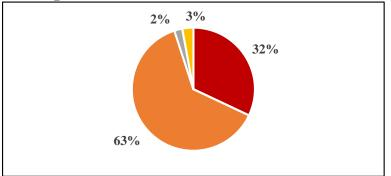


Fig. 3: Transport – the movement of a patient from the scene of a dispatch to a hospital by a 9-1-1 Emergency Ambulance, excluding calls on the region border

REGION TRANSPORTS	2989
Tustin	957
Irvine	1882
Villa Park	64
Unincorporated	86