

County of Orange Health Care Agency EMERGENCY MEDICAL SERVICES 405 W. 5th Street, Suite 301-A Santa Ana, CA 92701

9-1-1 EMERGENCY AMBULANCE FISCAL YEAR 2015/2016 4th QUARTER ACTIVITY REPORT **APRIL - JUNE 2016 REGION E**



98.3%

(Lake Forest, Mission Viejo, Rancho Santa Margarita, San Juan Capistrano, Unincorporated Areas)

Care Ambulance Service, Inc.

Response Time Compliance

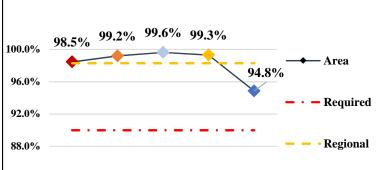


Fig. 1: Response Time Performance - combination of dispatch, system deployment & ambulance maintenance

required to meet monthly compliance rate of 90% for an Exclusive Operating Area

Dispatches

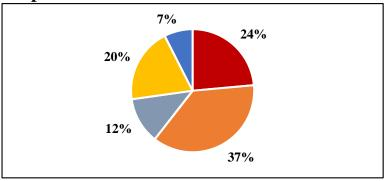


Fig. 2: Dispatch – a call for service requiring a 9-1-1 Emergency Ambulance response, regardless of the final outcome and does not account for duplicate calls or calls outside the region border

Lake Forest 98.5% **Mission Viejo** 99.2% **Rancho Santa Margarita** 99.6% San Juan Capistrano 99.3% Unincorporated 94.8%

REGION COMPLIANCE

REGION DISPATCHES	4406
Lake Forest	1038
Mission Viejo	1630
Rancho Santa Margarita	539
San Juan Capistrano	869
Unincorporated	330

Transports

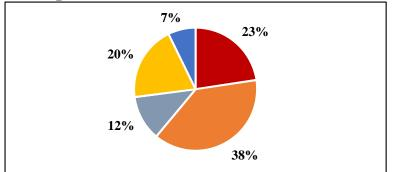


Fig. 3: Transport - the movement of a patient from the scene of a dispatch to a hospital by a 9-1-1 Emergency Ambulance, excluding calls on the region border

REGION TRANSPORTS	2978
Lake Forest	673
Mission Viejo	1145
Rancho Santa Margarita	354
San Juan Capistrano	590
Unincorporated	216