



9-1-1 EMERGENCY AMBULANCE FISCAL YEAR 2016/2017 1st QUARTER ACTIVITY REPORT JULY - SEPTEMBER 2016 REGION C



(Tustin, Irvine, Villa Park, Unincorporated Areas)

Care Ambulance Service, Inc.

Response Time Compliance

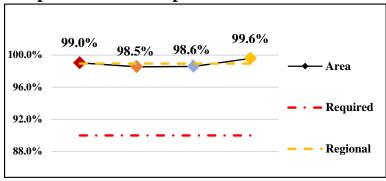


Fig. 1: Response Time Performance – combination of dispatch, system deployment & ambulance maintenance required to meet monthly compliance rate of 90% for an Exclusive Operating Area

REGION COMPLIANCE	98.9%
Tustin	99.0%
Irvine	98.5%
Villa Park	98.6%
Unincorporated	99.6%

Dispatches

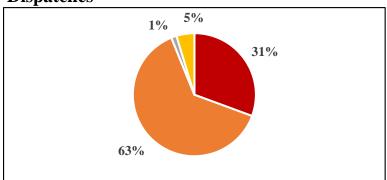


Fig. 2: Dispatch – a call for service requiring a 9-1-1 Emergency Ambulance response, regardless of the final outcome and does not account for calls outside the region border

REGION DISPATCHES	5115
Tustin	1566
Irvine	3237
Villa Park	71
Unincorporated	241
Home Wellness	0

Home Wellness- a call for public assistance (lift assist, back to bed, etc.) received/dispatched through the 9-1-1 system; responded to by BLS Ambulance without ALS/OCFA; not included in total dispatches

Transports

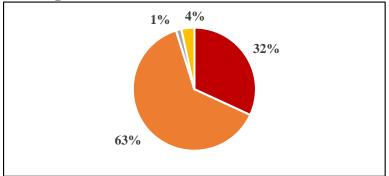


Fig. 3: Transport – the movement of a patient from the scene of a dispatch to a hospital by a 9-1-1 Emergency Ambulance, excluding calls outside the region border

REGION TRANSPORTS	3284
Tustin	1047
Irvine	2079
Villa Park	46
Unincorporated	112