

County of Orange Health Care Agency EMERGENCY MEDICAL SERVICES 405 W. 5th Street, Suite 301-A Santa Ana, CA 92701

9-1-1 EMERGENCY AMBULANCE FISCAL YEAR 2016/2017 3rd QUARTER ACTIVITY REPORT **JANUARY - MARCH 2017 REGION C**



(Tustin, Irvine, Villa Park, Unincorporated Areas)

Care Ambulance Service, Inc.

Response Time Compliance

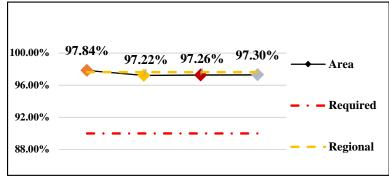


Fig. 1: Response Time Performance - combination of dispatch, system deployment & ambulance maintenance required to meet monthly compliance rate of 90% for an Exclusive Operating Area

Dispatches

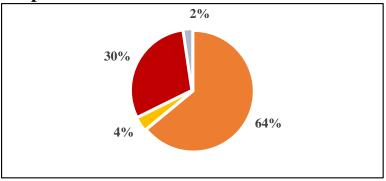


Fig. 2: Dispatch – a call for service requiring a 9-1-1 Emergency Ambulance response, regardless of the final outcome and does not account for calls outside the region border

Transports

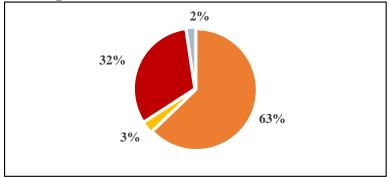


Fig. 3: Transport – the movement of a patient from the scene of a dispatch to a hospital by a 9-1-1 Emergency Ambulance, excluding calls outside the region border

REGION COMPLIANCE	97.63%
Tustin	97.26%
Irvine	97.84%
Villa Park	97.30%
Unincorporated	97.22%

REGION DISPATCHES	5034
Tustin	1508
Irvine	3223
Villa Park	118
Unincorporated	185
Home Wellness	0

Home Wellness- a call for public assistance (lift assist, back to bed, etc.) received/dispatched through the 9-1-1 system; responded to by BLS Ambulance without ALS/OCFA; not included in total dispatches

REGION TRANSPORTS	3233
Tustin	1029
Irvine	2031
Villa Park	76
Unincorporated	97