



### 9-1-1 EMERGENCY AMBULANCE FISCAL YEAR 2017/2018 2nd QUARTER ACTIVITY REPORT OCTOBER - DECEMBER 2017 REGION C



(Tustin, Irvine, Villa Park, Unincorporated Areas)

Care Ambulance Service, Inc.

# **Response Time Compliance**

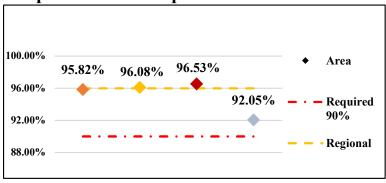


Fig. 1: Response Time Performance – combination of dispatch, system deployment & ambulance maintenance required to meet monthly compliance rate of 90% for an Exclusive Operating Area

REGION COMPLIANCE	95.99%
Tustin	96.53%
Irvine	95.82%
Villa Park	92.05%
Unincorporated	96.08%

# **Dispatches**

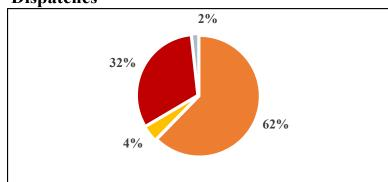


Fig. 2: Dispatch – a call for service requiring a 9-1-1 Emergency Ambulance response, regardless of the final outcome and does not account for calls outside the region border

# REGION DISPATCHES Tustin 1692 Irvine 3320 Villa Park Unincorporated 223

### **Transports**

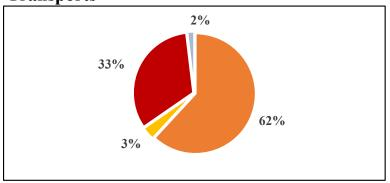


Fig. 3: Transport – the movement of a patient from the scene of a dispatch to a hospital by a 9-1-1 Emergency Ambulance, excluding calls outside the region border

REGION TRANSPORTS	3365
Tustin	1102
Irvine	2082
Villa Park	63
Unincorporated	118