



## 9-1-1 EMERGENCY AMBULANCE FISCAL YEAR 2017/2018 3rd QUARTER ACTIVITY REPORT JANUARY - MARCH 2018 REGION E



(Lake Forest, Mission Viejo, Rancho Santa Margarita, San Juan Capistrano, Unincorporated Areas)

Care Ambulance Service, Inc.

## **Response Time Compliance**

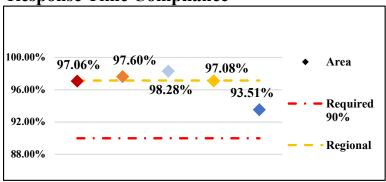


Fig. 1: Response Time Performance – combination of dispatch, system deployment & ambulance maintenance required to meet monthly compliance rate of 90% for an Exclusive Operating Area

REGION COMPLIANCE	97.14%
Lake Forest	97.06%
Mission Viejo	97.60%
Rancho Santa Margarita	98.28%
SanJuan Capistrano	97.08%
Unincorporated	93.51%

## **Dispatches**

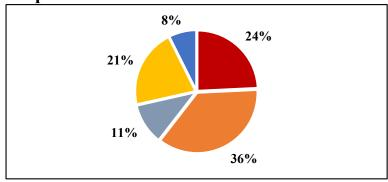


Fig. 2: Dispatch – a call for service requiring a 9-1-1 Emergency Ambulance response, regardless of the final outcome and does not account for calls outside the region border

29
94
87
12
43
53

## **Transports**

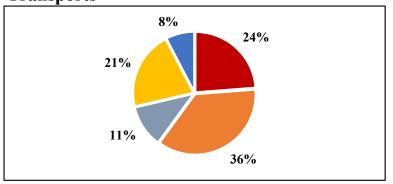


Fig. 3: Transport – the movement of a patient from the scene of a dispatch to a hospital by a 9-1-1 Emergency Ambulance, excluding calls outside the region border

REGION TRANSPORTS	3258
Lake Forest	774
Mission Viejo	1183
Rancho Santa Margarita	368
SanJuan Capistrano	683
Unincorporated	250