

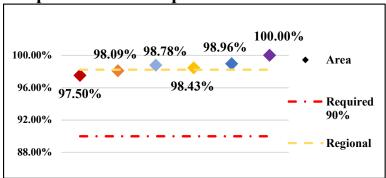
9-1-1 EMERGENCY AMBULANCE FISCAL YEAR 2017/2018 3rd QUARTER ACTIVITY REPORT JANUARY - MARCH 2018 REGION D



(Laguna Woods, Laguna Niguel, Laguna Hills, Dana Point, Aliso Viejo, Unincorporated Areas)

Care Ambulance Service, Inc.

Response Time Compliance



 $Fig.\ 1:\ Response\ Time\ Performance-combination\ of\ dispatch,\ system\ deployment\ \&\ ambulance\ maintenance\ required\ to\ meet\ monthly\ compliance\ rate\ of\ 90\%\ for\ an\ Exclusive\ Operating\ Area$

REGION COMPLIANCE	98.23%
Laguna Woods	97.50%
Laguna Niguel	98.09%
Laguna Hills	98.78%
Dana Point	98.43%
Aliso Viejo	98.96%
Unincorporated	100.00%

Dispatches

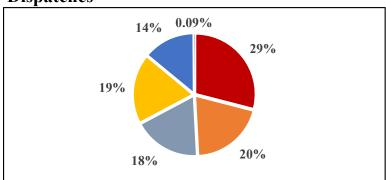


Fig. 2: Dispatch – a call for service requiring a 9-1-1 Emergency Ambulance response, regardless of the final outcome and does not account for calls outside the region border

REGION DISPATCHES	4383
Laguna Woods	1272
Laguna Niguel	883
Laguna Hills	793
Dana Point	821
Aliso Viejo	610
Unincorporated	4
Home Wellness	86

Home Wellness- a call for public assistance (lift assist, back to bed, etc.) received/dispatched through the 9-1-1 system; responded to by BLS Ambulance without ALS/OCFA; not included in total dispatches

Transports

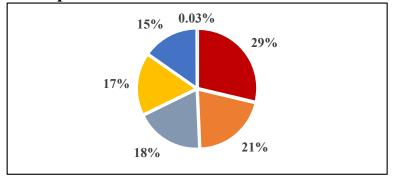


Fig. 3: Transport – the movement of a patient from the scene of a dispatch to a hospital by a 9-1-1 Emergency Ambulance, excluding calls outside the region border

REGION TRANSPORTS	2884
Laguna Woods	828
Laguna Niguel	594
Laguna Hills	532
Dana Point	489
Aliso Viejo	440
Unincorporated	1