



### 9-1-1 EMERGENCY AMBULANCE FISCAL YEAR 2017/2018 4th QUARTER ACTIVITY REPORT APRIL - JUNE 2018 REGION E



(Lake Forest, Mission Viejo, Rancho Santa Margarita, San Juan Capistrano, Unincorporated Areas)

Care Ambulance Service, Inc.

## **Response Time Compliance**

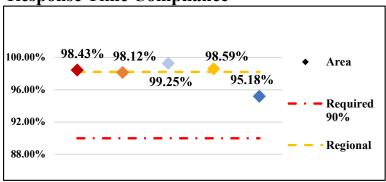


Fig. 1: Response Time Performance – combination of dispatch, system deployment & ambulance maintenance required to meet monthly compliance rate of 90% for an Exclusive Operating Area

REGION COMPLIANCE	98.21%
Lake Forest	98.43%
Mission Viejo	98.12%
Rancho Santa Margarita	99.25%
San Juan Capistrano	98.59%
Unincorporated	95.18%

## **Dispatches**

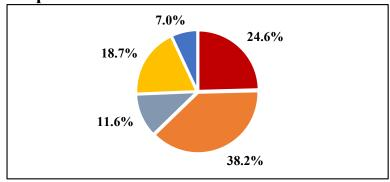


Fig. 2: Dispatch – a call for service requiring a 9-1-1 Emergency Ambulance response, regardless of the final outcome and does not account for calls outside the region border

# REGION DISPATCHES Lake Forest 1172 Mission Viejo 1819 Rancho Santa Margarita 553 San Juan Capistrano Unincorporated 332

# **Transports**

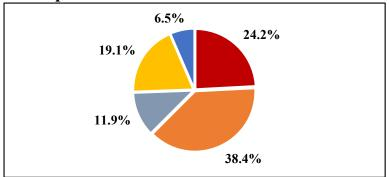


Fig. 3: Transport – the movement of a patient from the scene of a dispatch to a hospital by a 9-1-1 Emergency Ambulance, excluding calls outside the region border

REGION TRANSPORTS	3173
Lake Forest	767
Mission Viejo	1217
Rancho Santa Margarita	378
San Juan Capistrano	605
Unincorporated	206