



9-1-1 EMERGENCY AMBULANCE FISCAL YEAR 2018/2019 1st QUARTER ACTIVITY REPORT JULY - SEPTEMBER 2018 REGION C



(Tustin, Irvine, Villa Park, Unincorporated Areas)

Care Ambulance Service, Inc.

Response Time Compliance

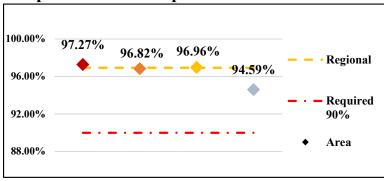


Fig. 1: Response Time Performance – combination of dispatch, system deployment & ambulance maintenance required to meet monthly compliance rate of 90% for an Exclusive Operating Area

REGION COMPLIANCE	96.94%
Tustin	97.27%
Irvine	96.82%
Villa Park	94.59%
Unincorporated	96.96%

Dispatches

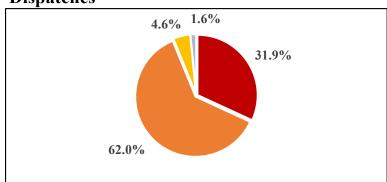


Fig. 2: Dispatch – a call for service requiring a 9-1-1 Emergency Ambulance response, regardless of the final outcome and does not account for calls outside the region border

REGION DISPATCHES Tustin 1665 Irvine 3238 Villa Park Unincorporated 241

Transports

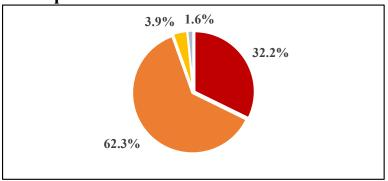


Fig. 3: Transport – the movement of a patient from the scene of a dispatch to a hospital by a 9-1-1 Emergency Ambulance, excluding calls outside the region border

REGION TRANSPORTS	3232
Tustin	1042
Irvine	2014
Villa Park	51
Unincorporated	125