



9-1-1 EMERGENCY AMBULANCE FISCAL YEAR 2018/2019 3rd QUARTER ACTIVITY REPORT JANUARY - MARCH 2019 REGION C



(Tustin, Irvine, Villa Park, Unincorporated Areas)

Care Ambulance Service, Inc.

Response Time Compliance

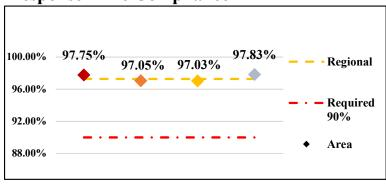


Fig. 1: Response Time Performance – combination of dispatch, system deployment & ambulance maintenance
required to meet monthly compliance rate of 90% for an Exclusive Operating Area

REGION COMPLIANCE	97.28%
Tustin	97.75%
Irvine	97.05%
Villa Park	97.83%
Unincorporated	97.03%

Dispatches

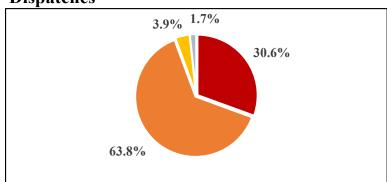


Fig. 2: Dispatch – a call for service requiring a 9-1-1 Emergency Ambulance response, regardless of the final outcome and does not account for calls outside the region border

REGION DISPATCHES Tustin 1682 Irvine 3510 Villa Park 95 Unincorporated 214

Transports

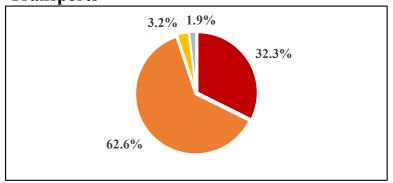


Fig. 3: Transport – the movement of a patient from the scene of a dispatch to a hospital by a 9-1-1 Emergency Ambulance, excluding calls outside the region border

REGION TRANSPORTS	3469
Tustin	1121
Irvine	2170
Villa Park	67
Unincorporated	111