



## 9-1-1 EMERGENCY AMBULANCE FISCAL YEAR 2018/2019 4TH QUARTER ACTIVITY REPORT APRIL - JUNE 2019 REGION C



(Tustin, Irvine, Villa Park, Unincorporated Areas)

Care Ambulance Service, Inc.

## **Response Time Compliance**

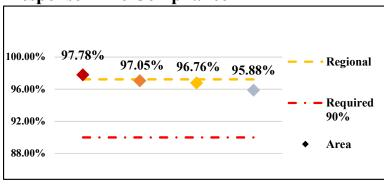


Fig. 1: Response Time Performance – combination of dispatch, system deployment & ambulance maintenance required to meet monthly compliance rate of 90% for an Exclusive Operating Area

| REGION COMPLIANCE | 97.23% |
|-------------------|--------|
| Tustin            | 97.78% |
| Irvine            | 97.05% |
| Villa Park        | 95.88% |
| Unincorporated    | 96.76% |

## **Dispatches**

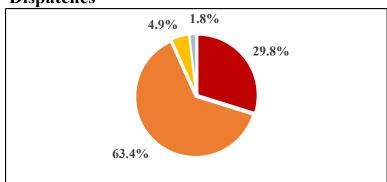


Fig. 2: Dispatch – a call for service requiring a 9-1-1 Emergency Ambulance response, regardless of the final outcome and does not account for calls outside the region border

| REGION DISPATCHES | 5485 |
|-------------------|------|
| Tustin            | 1636 |
| Irvine            | 3480 |
| Villa Park        | 101  |
| Unincorporated    | 268  |
|                   |      |

## **Transports**

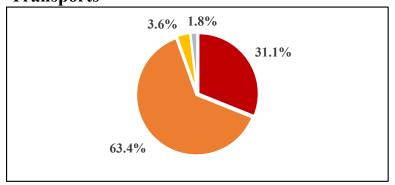


Fig. 3: Transport – the movement of a patient from the scene of a dispatch to a hospital by a 9-1-1 Emergency Ambulance, excluding calls outside the region border

| REGION TRANSPORTS | 3428 |
|-------------------|------|
| Tustin            | 1066 |
| Irvine            | 2174 |
| Villa Park        | 63   |
| Unincorporated    | 125  |